

GREEN SPORTS ALLYANCE

Start your journey today.
Become a Play to Zero Champion.



powered by arc)



Start on www.playtozero.org



Are you ready to Play to Zero™?

Play to Zero is the new leadership recognition platform and sustainability performance toolkit that will guide and celebrate progress towards a resilient future for sport and our communities.





Learn more with www.arcskoru.com/articles



News

Arc partners with The Green Sports Alliance to drive the sports sector toward net zero

Sarah Merricks

Apr 19, 2021



News

Get Started with PLAY to Zero

Chris Pyke

Apr 16, 2021

Read program requirements on www.arcskoru.com/guides



Introduction

This document describes the components of the **Play to Zero™** proparticipation requirements, evaluation criteria, and opportunities for applies to sports venues, teams, leagues, conferences, and related program seeks to accelerate the transition toward net zero energy operations for the sporting industry. To that end, Play to Zero provid framework with opportunities for all market participants to unite, im leadership.

Program Elements

Play to Zero is open to everyone in the sports industry - venues, tear corporate partners, and allies. There are five steps to participation:

- 1. Sign up for free as a Green Sports Alliance member learn r
- 2. Commit to improve sustainability over time.
- 3. Commit to measuring performance.
- 4. Apply for recognition as a Player, Leader, or Champion.
- 5. Use the recognition and support to engage fans and partners.

	Player + Leadership + Commitment to improvement + Commitment to measurement				
	Energy	Water	Waste		
	+ Roadmap				
Leader	≥30% reduction in energy and/or GHG emissions	≥30% reduction in potable water consumption	≥30% solid waste diversion		
Champion	≥50% reduction in energy and/or GHG emissions	≥50% reduction in potable water use	≥50% solid waste diversion		
	Net zero energy and/or GHG emissions	Net zero potable water use	Net zero waste		

Become a Player

- ☐ GSA member
- □ Leadership
- ☐ Commitment to measurement

Player Recognition



Earn recognition as a Leader

- □ Player
- □ >30% improvement
- Submit for review

Leader Recognition



Step up to recognition as a Champion

- Player
- □ >50% improvement
- Submit for review

Champion Recognition



Earn the ultimate recognition for net zero performance

- Player
- □ Net Zero
- Submit for review

Net Zero Recognition



The Basics

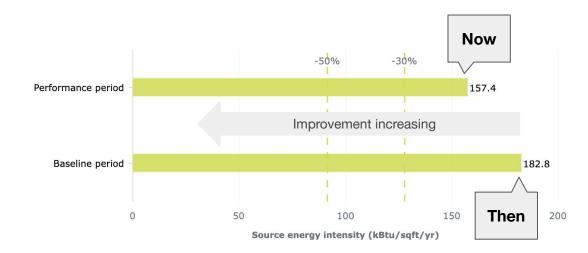
- 1. Login on <u>www.arcskoru.com</u>
- 2. Select or create a project
- 3. Setup your team
- 4. Enter, link, or sync data
- 5. Explore score and submit for recognition



Performance

Three elements

- 1. Performance period
- 2. Baseline period
- 3. PTZ score



Connect to data

- ☐ Link or sync existing data
- Connect to ENERGY STAR
- □ Automate utility data











Summary of Play to Zero powered by Arc

- ✓ Start on www.playtozero.org, login to Arc
- ✓ Select or create a venue or facility
- ✓ Enter, link, or sync performance data
- ✓ View Play to Zero improvement scores
- ✓ Apply for Leader, Champion, or Net Zero recognition

We are here to help!

Start with contact@arcskoru.com



Step 1: Access Play to Zero

Go to (and bookmark) www.playtozero.org Click "Log In" in upper right



Solutions >

Resources V

Articles

Impact

About

GREEN SP RTS **ALL'ANCE**

GSA Tip:

PlayToZero.org is your custom entry point into the sports-specific Arc Skoru performance portal.



Are you ready to Play to Zero[™]?

Play to Zero is the new leadership recognition platform and sustainability performance toolkit that will guide and celebrate progress towards a resilient future for sport and our communities.

Play Now





Step 2: Log In

Create a new USGBC account OR Log into your existing account



Log in with your USGBC account.

New to USGBC? Create an Account.

Email address

Password

Forgot Password?

By clicking on "Log In" below, you affirm that you continue to abide by our Cookies Statement, Privacy Statement and Terms of Use for the lawful use of this website, as these policies have recently been changed.

Log In

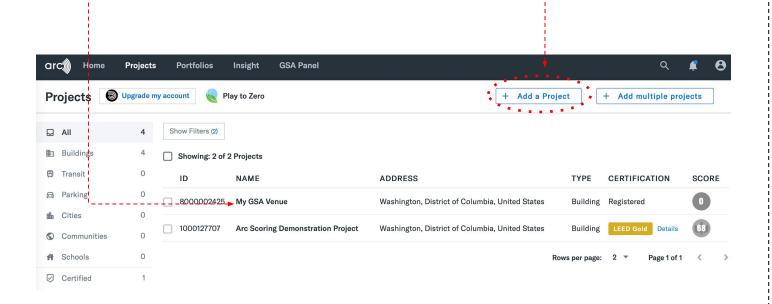


GSA Tip:

Make sure that your USGBC account is associated with your Play to Zero access. If you are not sure which account is linked to your club/venue, please contact us.

Step 3: Select or create a project

Does your venue already exist in Arc? Click it! Do you need to start from scratch? Add a Project.





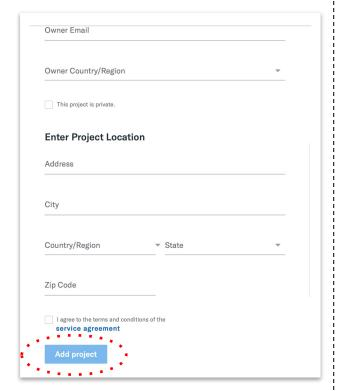
GSA Tip:

If you think your venue already exists in Arc but you are not seeing it, please contact us. It may not currently be associated with your USGBC account and we will need to link it.

Option: Add a new project

Select Stadium/Arena if assessing your venue Fill out other details as needed Add Project and continue to step 4

		Add a Proj	ect
Enter Project Details			
Project Name			
Test GSA Venue			
This is a test project			
Project Type			
Buildings			
Gross Area	Unit Type		
300,000	square feet	~	
300,000 Enter total built area in square feet (Max:			
Enter total built area in square feet (Max:	20,499,999 square feet)		
Enter total built area in square feet (Max:	20,499,999 square feet)	*	
Enter total built area in square feet (Max: Are you registering for a LEED Yes No	20,499,999 square feet) Certification?	*	
Are you registering for a LEED Yes No	20,499,999 square feet) Certification?	*	



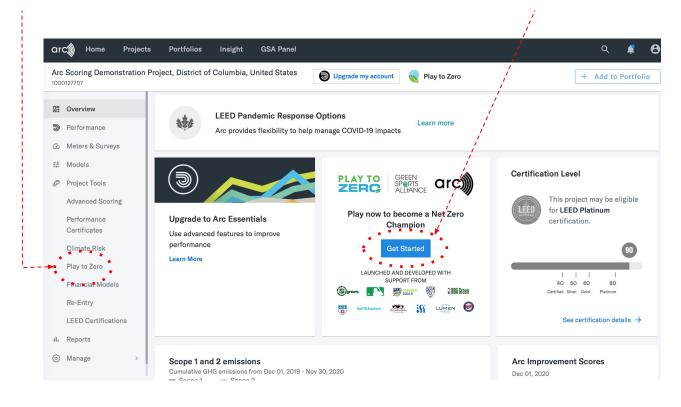


GSA Tip:

Try to fill this out to the best of your ability. Some of these details can be updated later.

Step 4: Access Play to Zero tools

Click the "Get Started" button (Project Overview Page) OR Click "Play to Zero" on the Project Tool tab





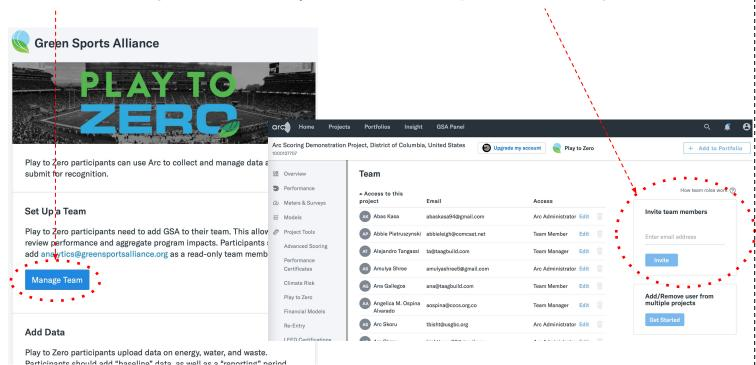
GSA Tip:

The Play to Zero
Project Tool on the
left-hand panel will
provide the
quickest access to
jumping into
program benefits
and other features
within the portal

Step 5: Add GSA to your Project Team

Click "Manage Team"

Add <u>Analytics@GreenSportsAlliance.org</u> as Read-Only





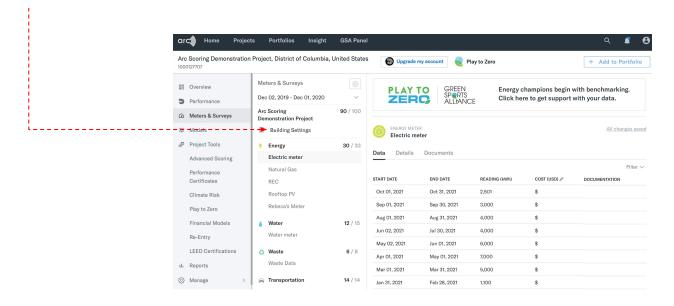
GSA Tip:

Adding GSA to your project team allows us to review your performance, recognize your achievements, and aggregate reports for maximum league insight.

YOUR DATA WILL NOT BE SHARED WITHOUT YOUR PERMISSION.

Step 6: Enter "Building Settings"

Enter information about facility size (sf or m²) Occupancy (full time equivalents) Other factors are optional





GSA Tip:

Occupancy varies a lot. Arc combines staff and visitors as "full time equivalents" based on hours spent in the facility.

Step 7: Add Data

Users can enter data directly in the Arc form Or, link to a data partner or provider Or, upload a spreadsheet

Play to Zero participants need to add GSA to their team. This allows GSA to review performance and aggregate program impacts. Participants should add analytics@greensportsalliance.org as a read-only team member. Manage Team **Add Data** Play to Zero participants upload data on energy, water, and waste. Participants should add "baseline" data, as well as a "reporting" period. Learn why and how. Add Energy **Add Water** Add Waste



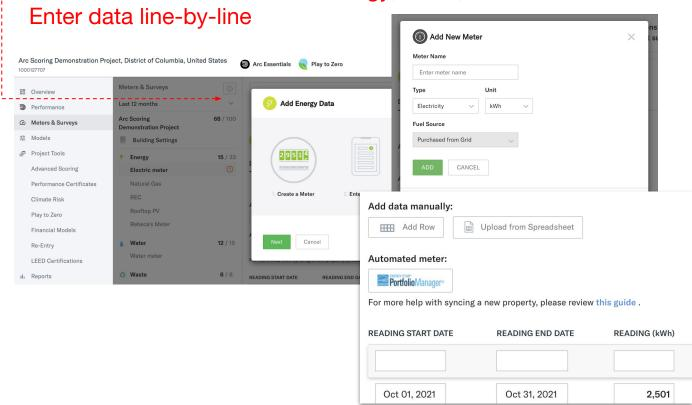
GSA Tip:

Do you have a different data or utility provider not shown here? We would love to know and support you.

Option: Enter data directly in Arc

Click the gear to add a meter

Follow the wizard to indicate energy, water, or waste





GSA Tip:


Do you have a different data or utility provider not shown here? We would love to know and support you.

Option: Sync data from a partner

Check the Arc Partner page, <u>www.arcskoru.com/partners</u>

For existing partners, use the contact information to activate

If you have a different partner, let us know

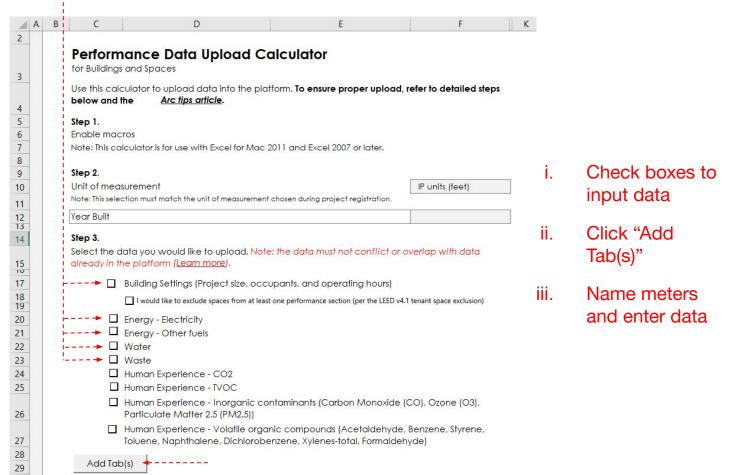


GREEN SPORTS ALLIANCE

GSA Tip:

All partners can automatically share data. Each partner is a little different. Contact them to learn how to get setup.

Option: Upload data from a spreadsheet

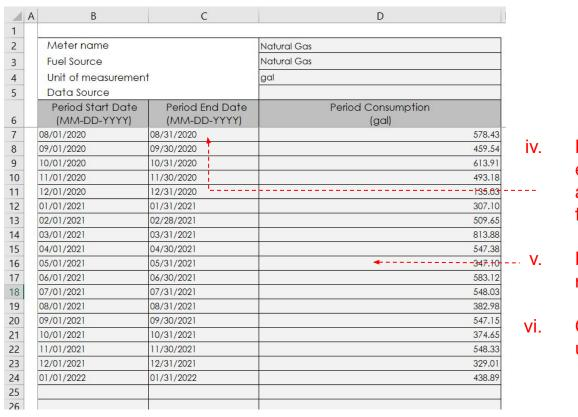


GREEN SPORTS ALLYANCE

GSA Tip:

Spreadsheets allow users to upload existing data in bulk.

Option: Enter data for each meter



Enter start and end date in appropriate format

Enter meter reading

Check for correct units and fuel type

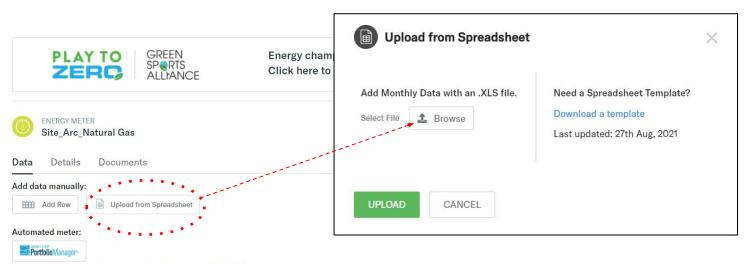


GSA Tip:

Each type of energy is a represented on its own tab – what Arc calls a "meter".

Option: Upload the spreadsheet

For more help with syncing a new property, please review this guide .



vi. READING START DATE READING END DATE READING (MBtu) COST (USD) DOCUMENTATION Jan 01, 2022 Jan 31, 2022 488.6 **1** UPLOAD Dec 01, 2021 Dec 31, 2021 203.6 **₾** UPLOAD **1** UPLOAD Nov 01, 2021 Nov 30, 2021 1,699,5 TITT Oct 31 2021 Oct 01 2021 5528

Save and upload your spreadsheet All spreadsheet tabs with data will be autofilled

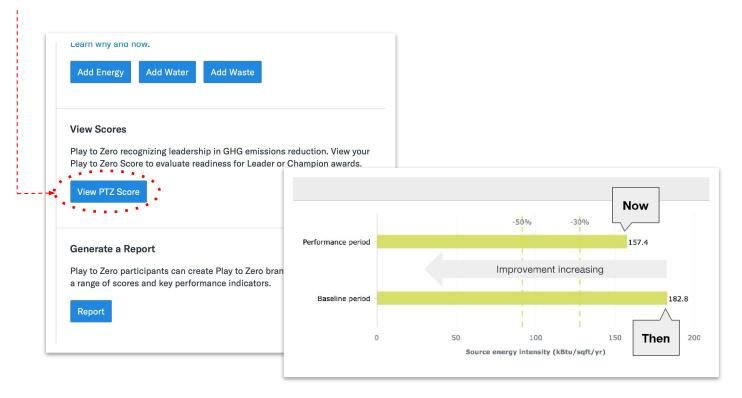
GREEN SPORTS ALLYANCE

GSA Tip:

Uploading the spreadsheet can populate building settings and create multiple meters simultaneously.

Step 8: Review Performance

Click "View PTZ Score" in main panel
Review performance improvement and potential recognition



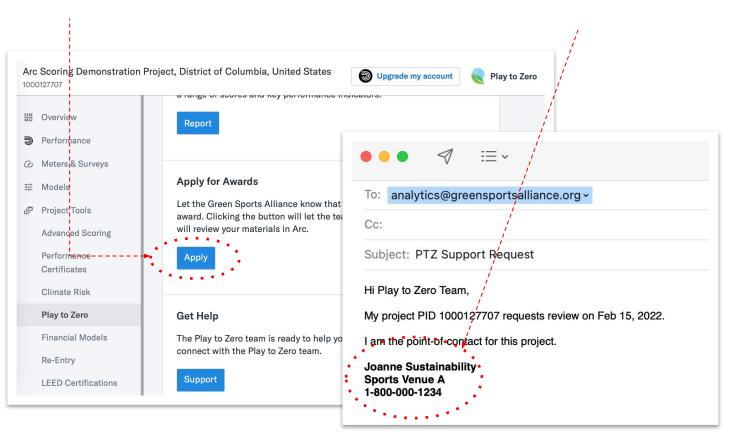
GREEN SPORTS ALLYANCE

GSA Tip:

PTZ Scores require a 12 month "baseline." This baseline is set by you. If you do not have one yet, not a problem. We will work with you to establish this baseline and you will be able to access your score in Year 2.

Step 9: Apply for Recognition

Click Apply on the primary Play to Zero Interface Add your name, organization, and phone number to the email





GSA Tip:

Note: GSA will be able to review your status and performance to determine your recognition tier. The same process will be required to apply for additional recognition later.

All *Players* will received a complimentary Media Kit.

Recognition Levels: Player, Leader, Champion, Net Zero

Leader Recognition



- → Player
- → >30% improvement
- ☐ Submit for review

Champion Recognition



- □ Player
- □ >50% improvement
- Submit for review

Net Zero Recognition



- □ Player
- Net Zero performance
- Submit for review

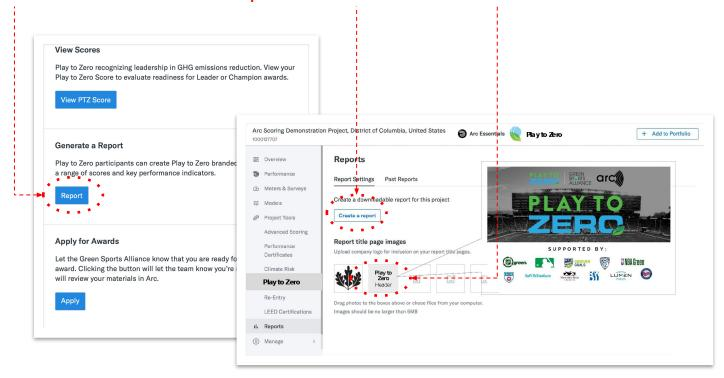
GREEN SPORTS ALLYANCE

GSA Tip:

Reference Step 6 to apply for recognition at the Leader, Champion, or Net Zero tiers.

Step 10: Create performance reports

Click "Report" in your Play to Zero panel
Use the Play to Zero header or your custom logo
Click "Create a Report"





GSA Tip:

Use performance reports to easily communicate successes and gaps internally.









Step-by-Step Check List



Play to Zero Checklist

- . Access <u>PlaytoZero.org</u>
- 2. Login to Arc
- 3. Select or create a project
- 4. Access Play to Zero tools
- 5. Add GSA to your project team
- 6. Enter building settings
- 7. Add data
- 8. Review performance
- 9. Apply for recognition
- 10. Create a performance report



GSA Tip:

Teams can collaborate to enter data or analyze performance. Add team members under Settings.



Learn more: Play to Zero Guidelines and Resources


Requirements and criteria at www.arcskoru.com/guides Learn more at www.arcskoru.com/articles



Introduction

This document describes the components of the Play to Zero** program, including participation requirements, evaluation criteria, and opportunities for recognition. Play to Zero applies to sports venues, Teams, leagues, conferences, and related organizations. The program seeks to accelerate the transition toward net zero energy, water, and waste operations for the sporting industry. To that end, Play to Zero provides a performance-based framework with opportunities for all market participants to unite, improve, and celebrate leadership.

	Player				
	+ Leadership + Commitment to improvement + Commitment to measurement				
	Energy	Water	Waste		
	+ Roadmap				
Leader	≥30% reduction in energy and/or GHG emissions	≥30% reduction in potable water consumption	≥30% solid waste diversion		
Champion	≥50% reduction in energy and/or GHG emissions	≥50% reduction in potable water use	≥50% solid waste diversion		
	Net zero energy and/or GHG emissions	Net zero potable water use	Net zero waste		



GREEN SPORTS ALLIANCE

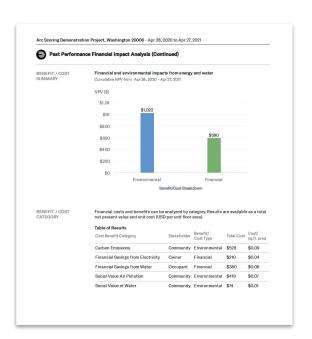
GSA Tip:

These documents will evolve over time. Make sure you are staying current on new criteria, tools, and resources provided to you through Play to Zero by referencing these resources.

Stay involved and communicate your successes

Leverage the Play to Zero Media Kit to engage stakeholders Join Play to Zero office hours and other live education sessions Unlock new Arc tools and level up your game!







GSA Tip:

Play to Zero is only as strong as its community. The more you participate, the better your data, the more you will improve, and the more opportunities for value.



sustainability in sports and entertainment

